EICP Series



Industrial Ethernet 10/100 Mbps Compact Switching Hubs

Installation Guide

EICP Switches provide popular PnP functionality: auto-negotiation, 10/100 Mbps data rate, half- or full-duplex operation, and flow control.

Each switch learns port assignments by reading Ethernet frames and logs source addresses on a table which can hold over 4000 addresses. With this information, it improves throughput by restricting traffic to only those ports party to a data exchange — while other data is simultaneously exchanged on other ports. Store-and-forward operation is implemented and broadcast, multicast, or unicast transmissions are received by all ports.

The EICP also provides preamble regeneration with symmetry and amplitude compensation — retiming signals to eliminate jitter. Digital pre-emphasis compensates for inherent signal strength roll-off. Link integrity is monitored, verifying that a working adapter or hub is on the distant end of a segment.

All ports support PAUSE flow control for full-duplex links and backpressure for half-duplex. All RJ-45 ports feature Auto-MDIX for ease of cabling.

The switches are powered from wide-range, low-voltage AC or DC sources and redundant power connections are provided for backup considerations. They come with the hardware for either DIN-rail or panel mounting. The front panels feature a power LED and bi-colour LEDs for the link status, activity, and data rate of each port.

Designed for Industrial Ethernet applications, each switch complies with EMC immunity and emissions compatibility standards for industrial environments.





Specifications

Electrical

| INPUT | DC | AC |
|----------|---------|--------|
| Voltage: | 10-36 V | 8-24 V |

Power

Non-fibre Units: 6 W 6 VA Fibre Units: 10 W 10 VA Frequency: N/A 47-63 Hz

Environmental

0°C to +60°C Operating Temperature: Storage Temperature: -40°C to +85°C Humidity, non-cond.: 10% to 95% IP 30

Protection:

DIN-rail Mounting TS-35

Shippina Weight 1 lb (0.45 kg)

Regulatory Compliance

CE Mark: EN55022: EN55024 CFR 47 Part 15, Class A

UL508 & C22.2 No. 142-M1987: Ind. Cont. Eq.

For use in Class 2 circuits only

Functional

Compliance: ANSI/IEEE 802.3

Copper Fibre Data Rates: 10/100 Mbps 100 Mbps Signalling: 10BASE-T 100BASE-FX 100BASE-TX

Connectors: RJ-45 (shielded) SC or ST Seament 100 m 2 km* 15 km** Length (max):

> * multimode. ** single mode. full-duplex full-duplex

LED Indicators

Power green Port Activity flashing

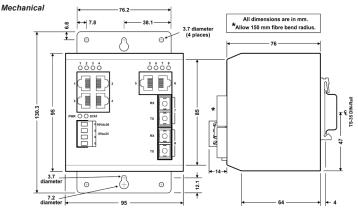
Port Data Rate/Link green (100 Mbps) yellow (10 Mbps)

RJ-45 Connector Pin Assignments



(All other pins are unused.)





Optional Panel Mounting Bracket (depicted above) is included.

Standard DIN-Rail Mounting Bracket (depicted above) is pre-attached.

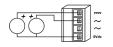
Power Options

The EICP can be powered in various ways as illustrated below:

DC POWERED



REDUNDANT DC POWERED



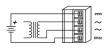
AC POWERED



AC POWERED WITH GROUNDED SECONDARY



AC POWERED WITH BATTERY BACKUP



Power Considerations

Voltage in the range of 10–36 VDC or 8–24 VAC must deliver current commensurate with power consumption. Power conductors can be stranded (16–18 AWG) or solid (16–22 AWG). Zero volts and the chassis are isolated from each other. Input connections are reverse-polarity protected. Primary power backup for a substitute DC supply or backup battery is possible by way of built-in redundant diode-isolated inputs, but separate provisions are required for charging any backup battery.

LED Indicators

To aid troubleshooting, each port LED glows solid if a link exists, flashes to show activity and shows data rate by colour: green for 100 Mbps and yellow for 10 Mbps. A power LED is provided.

Network Connections

Cabling requirements appear in the table below. With the Auto-MDIX feature, either crossover or standard straight-through cables may be used to connect to any copper port. When connecting fibre between one device and another, the transmit port of one unit must connect to the receive port of the other unit — and vice versa. Half-duplex operation is not supported on the fibre port.

| Medium | Signalling & Data Rate | Minimum Cable Needed | Maximum Segment Distance |
|--------|---------------------------------------|---------------------------------------|-----------------------------------|
| Copper | 10BASE-T 100BASE-TX 10/100 Mbps | CAT 5 UTP | 100 m (328 ft) |
| Fibre | 100BASE-FX 100 Mbps | Multimode 50/125 or 62.5/125 μm | Full-Duplex : 2 km (6562 ft) |
| | | Single Mode | Full-Duplex : 15 km (49212 ft) |

Need more help installing this product?

If contacting our office, ask for Technical Support. More information is at:

www.ccontrols.com.

Warranty

Contemporary Controls (CC) warrants this product to the original purchaser for two years from the shipping date. If it fails to operate in compliance with its specification during this period, CC will, at its option, repair or replace the product at no charge. Product returned to CC for repair is warranted for one year from the date that the repaired product is shipped back to the purchaser or for the remainder of the original warranty period, whichever is longer. The customer is responsible for shipping product; CC assumes no responsibility for product until received. This limited warranty covers products only as delivered. User modification may void the warranty. Damage from abuse, accident, disaster, misuse, or incorrect installation are not covered. This warranty in no way warrants suitability of the product for any specific application. More warranty information can be found at www.ccontrols.com.

Warning: This is a Class A product. In a domestic environment this product may cause radio interference in which case the user may be required to take adequate measures.

Returning Products for Repair

Return the product by following the instructions at the URL below:

www.ccontrols.com/rma.htm

Declaration of Conformity

Additional compliance documentation can be found on our website.







November 2013 *TD040515-0ID*